



Following the release of KOA's Annual North American Camping Report in spring of 2021, KOA has continued to track camping incidence and behavior of ALL CAMPERS throughout the US and Canada monthly. This special report evaluates the camping market from both a look-back at previous months as well as a look-forward to show the trends for how the market continues to evolve. You can find each monthly camping report on the koapressroom.com.

SNOWBIRD CAMPING ON THE RISE

The 2021 summer camping season saw unprecedented growth and this month's research predicts snowbird camping to finish strong too. Nearly one-third of campers consider themselves to be snowbirds (traveling to southern locations during the colder months and camping for extended periods), though most are considered snowbird vacationers since they are typically camping for 1 to 2 weeks at a time.

Looking ahead to snowbird season, about 17% of all campers who have historically taken trips to the southern states plan to do so again this year, while 9% of campers plan to snowbird for the first time. It is estimated that 2.4 million active camping households will spend three or more months snowbird camping this year, while another 9.6 million plan to take a snowbird vacation for 1 to 2 weeks. Many snowbirds are departing early this year, with one-fourth leaving prior to the Thanksgiving holiday.

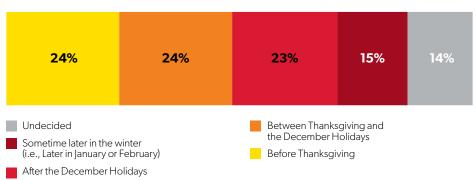
In addition to active snowbird campers, 6.9 million camping households plan to take at least one winter camping trip before the year ends.



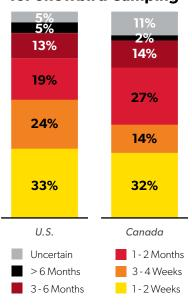


(Travel to Southern Locations During the Colder Months of the Year)

When Snowbird Campers Head South



Average Length of Stay for Snowbird Camping



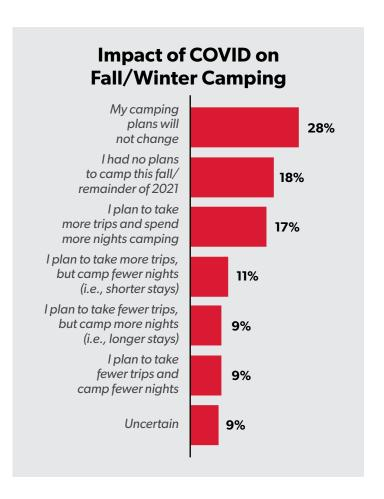
Most Popular Snowbird Locations:

- 1) Florida
- 4) Texas
- 2) California
- 5) Georgia
- 3) Arizona
- 6) Nevada

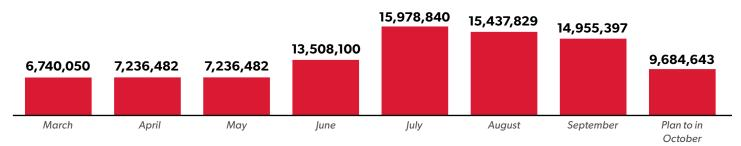
Active Camping Households 55,962,130 48,243,216 Number of Households that Camped in 2020 New Camping Households 7,718,915

New Camper Households

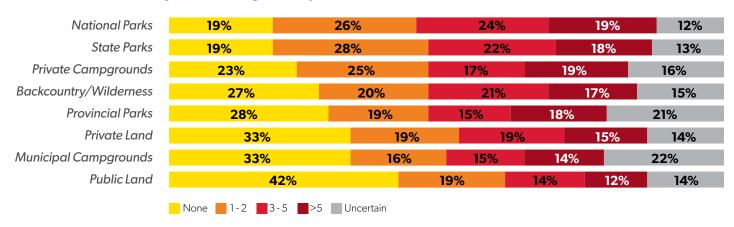
2021 YTD



Camping Households March 2021 – October 2021



Projected Nights by Location (Remainder of 2021)



Credit: Kampgrounds of America, Inc. (KOA) copyright - 2021

For questions regarding usage, email **newsroom@koa.com** or visit **KOAPressroom.com.**

1,447,296

Plan to Camp First Time

Remainder of 2021

